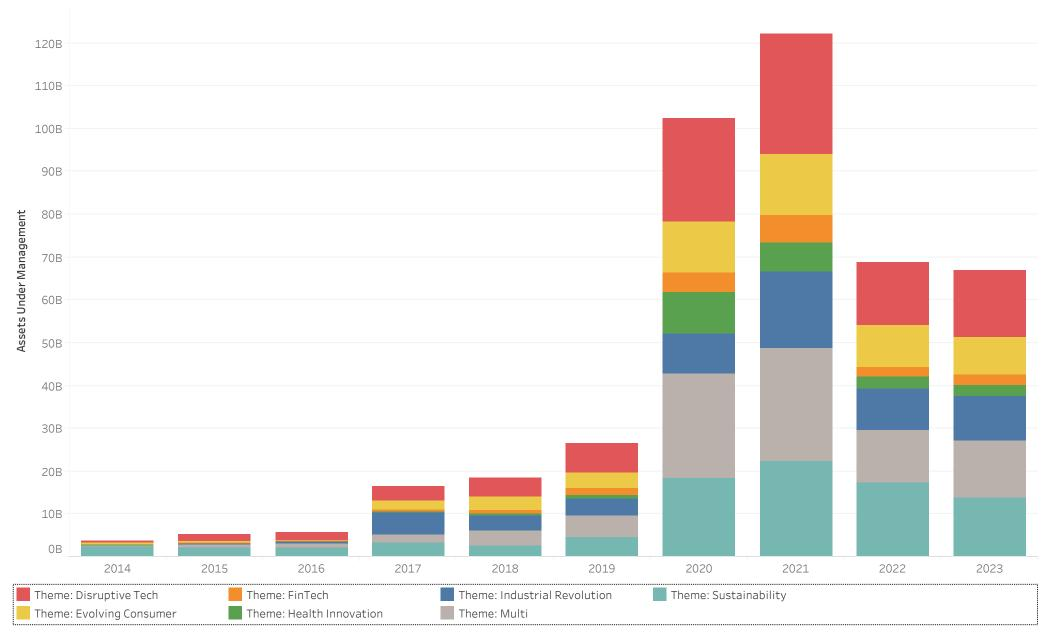




September 26, 2023

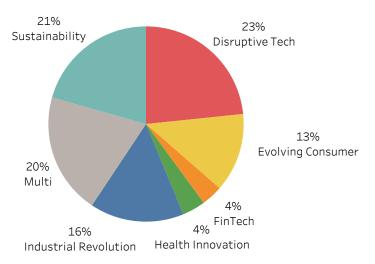
### Annual AUM Growth



<sup>\*</sup>Thematic landscape data is represented by Sub-asset class Equity > Thematic composite ETFs according to the ETF Action Classification System. Excludes inverse funds. \*\*Flows delayed one day.



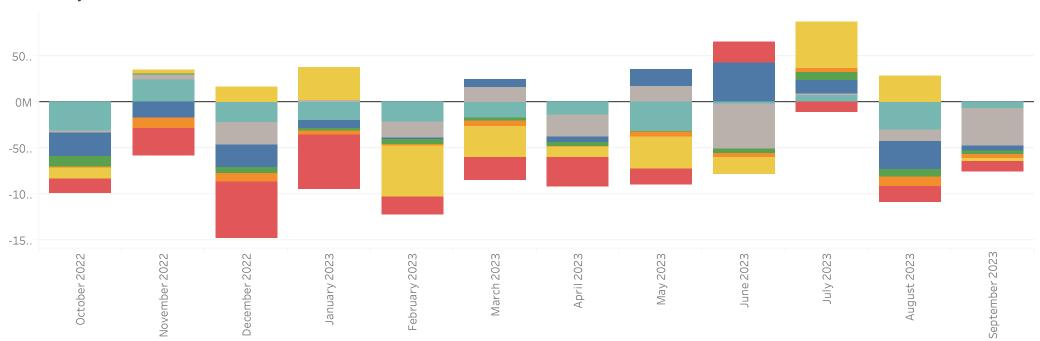
## Thematic AUM Makeup



### Landscape Assets & Flows

Segment	Funds	AUM	1 Week	3 Month	6 Month	1 Year
Disruptive Tech	34	\$15,613M	(\$55M)	(\$428M)	(\$712M)	(\$2,758M)
Evolving Consumer	40	\$8,735M	(\$24M)	\$729M	\$111M	(\$471M)
FinTech	17	\$2,365M	(\$1M)	(\$90M)	(\$189M)	(\$543M)
Health Innovation	18	\$2,543M	\$40M	(\$16M)	(\$158M)	(\$363M)
Industrial Revolution	30	\$10,415M	(\$22M)	(\$207M)	\$381M	(\$399M)
Multi	38	\$13,407M	(\$125M)	(\$445M)	(\$988M)	(\$1,018M)
Sustainability	40	\$13,765M	(\$22M)	(\$318M)	(\$832M)	(\$1,675M)

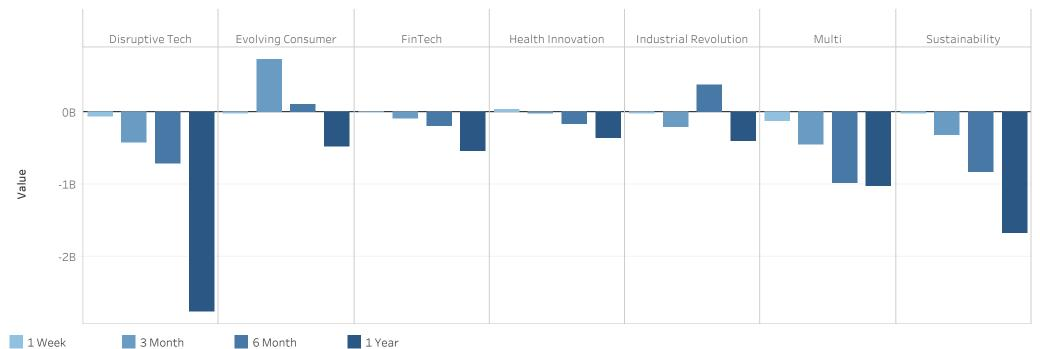
# Monthly Flows



<sup>\*</sup>Thematic landscape data is represented by Sub-asset class Equity > Thematic composite ETFs according to the ETF Action Classification System. Excludes inverse funds. \*\*Flows delayed one day.



# Flows by Time Frames Bar Chart



# Weekly Flows Leaders

	•		
		AUM	1 Week
GNOM	Global X Genomics & Biotechnology ETF	\$135M	\$47M
AIQ	Global X Artificial Intelligence & Technology ETF	\$574M	\$13M
ROBT	First Trust Nasdaq Artificial Intelligence & Robot	\$418M	\$8M
ARKG	ARK Genomic Revolution ETF	\$1,840M	\$6M
КОМР	SPDR S&P Kensho New Economies Composite ETF	\$1,662M	\$5M
THNQ	ROBO Global Artificial Intelligence ETF	\$77M	\$3M
DGIN	VanEck Digital India ETF	\$3M	\$1M
BITQ	Bitwise Crypto Industry Innovators ETF	\$78M	\$1M
NBCT	Neuberger Berman Carbon Transition Infrastruc	\$25M	\$1M
PSIL	AdvisorShares Psychedelics ETF	\$7M	\$0M

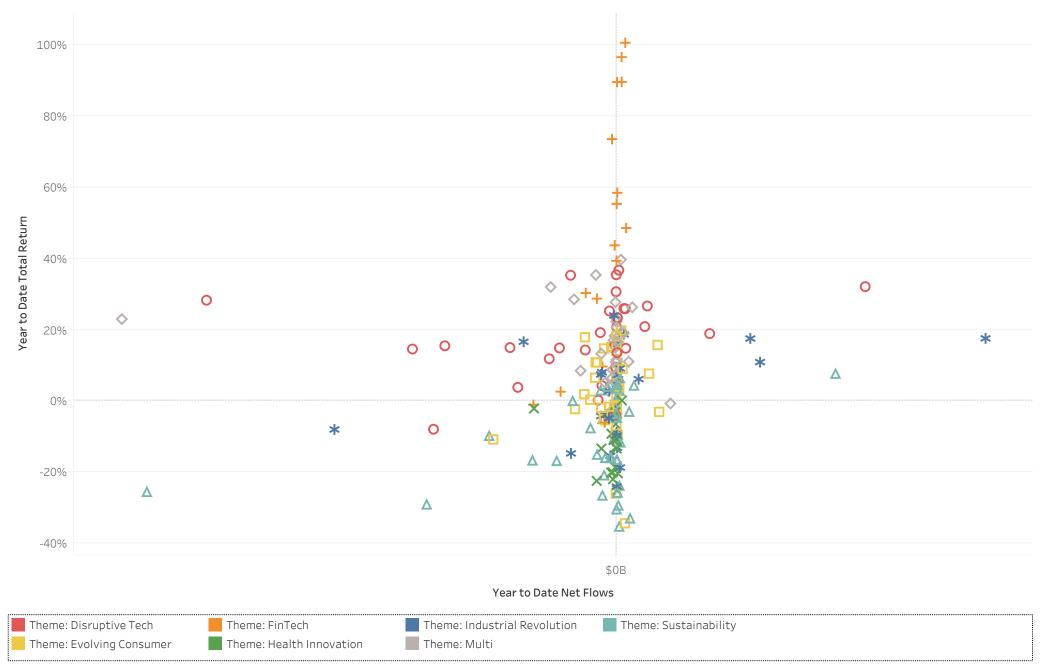
# Weekly Flows Laggards

		AUM	1 Week
ARKK	ARK Innovation ETF	\$7,315M	(\$171M)
SKYY	First Trust Cloud Computing ETF	\$2,728M	(\$19M)
HERO	Global X Video Games & Esports ETF	\$161M	(\$16M)
BOTZ	Global X Robotics & Artificial Intelligence ETF	\$2,189M	(\$12M)
ESPO	VanEck Video Gaming and eSports ETF	\$248M	(\$10M)
НАСК	ETFMG Prime Cyber Security ETFMG Prime Cyber Securi	\$1,443M	(\$10M)
WCLD	WisdomTree Cloud Computing Fund	\$649M	(\$10M)
CLOU	Global X Cloud Computing ETF	\$550M	(\$10M)
BUG	Global X Cybersecurity ETF	\$613M	(\$9M)
QCLN	First Trust Nasdaq Clean Edge Green Energy Index Fund	\$1,308M	(\$9M)

<sup>\*</sup>Thematic landscape data is represented by Sub-asset class Equity > Thematic composite ETFs according to the ETF Action Classification System. Excludes inverse funds. \*\*Flows delayed one day.



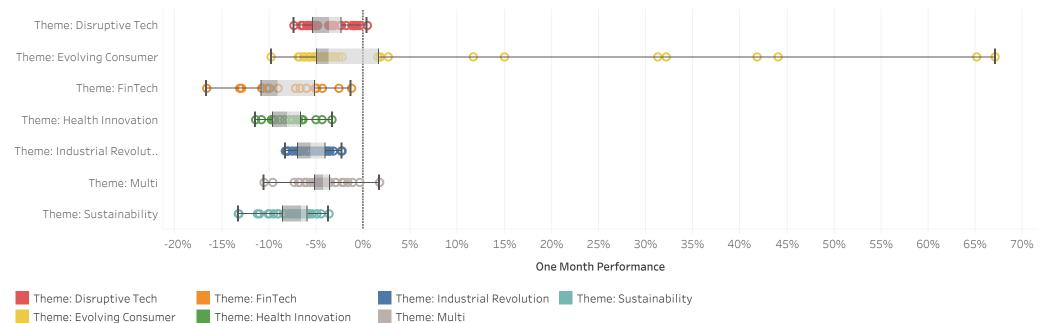
#### YTD Performance vs YTD Net Flows



<sup>\*</sup>Thematic landscape data is represented by Sub-asset class Equity > Thematic composite ETFs according to the ETF Action Classification System. Excludes inverse funds. \*\*Flows delayed one day.



## One Month Performance Ranges - Box & Whisker Plot



### One Month Performance Leaders

		1 Mo	YTD
WEED	Roundhill Cannabis ETF	67.06%	10.72%
MSOS	AdvisorShares Pure US Cannabis ETF	65.10%	15.74%
YOLO	AdvisorShares Pure Cannabis ETF	44.02%	-1.03%
MJUS	ETFMG U.S. Alternative Harvest ETF	41.79%	-3.06%
MJ	ETFMG Alternative Harvest ETFMG Alternative	32.15%	-9.47%
CNBS	Amplify Seymour Cannabis ETF	31.25%	-3.81%
THCX	AXS Cannabis ETF	14.98%	-26.00%
POTX	Global X Cannabis ETF	11.67%	-34.36%
PSIL	AdvisorShares Psychedelics ETF	2.64%	-9.50%
TOKE	Cambria Cannabis ETF	1.79%	-9.57%

### One Month Performance Laggards

		1 Mo	YTD
WGMI	Valkyrie Bitcoin Miners ETF	-16.64%	100.67%
HDRO	Defiance Next Gen H2 ETF	-13.28%	-30.45%
HYDR	Global X Hydrogen ETF	-13.21%	-33.00%
ВКСН	Global X Blockchain ETF	-13.14%	73.60%
DAPP	VanEck Digital Transformation ETF	-12.94%	96.63%
EKG	First Trust Nasdaq Lux Digital Health Solutions ETF	-11.44%	-13.34%
CTEC	Global X CleanTech ETF	-11.25%	-26.56%
PBW	Invesco WilderHill Clean Energy ETF	-11.03%	-16.70%
EDOC	Global X Telemedicine & Digital Health ETF Registered	-10.82%	-22.45%
FDIG	Fidelity Crypto Industry and Digital Payments ETF	-10.80%	48.61%

<sup>\*</sup>Thematic landscape data is represented by Sub-asset class Equity > Thematic composite ETFs according to the ETF Action Classification System. Excludes inverse funds. \*\*Flows delayed one day.



#### **Definitions & Disclosures**

#### Disclaimer of Warranties

Except for the express warranties set forth in the terms of service, all services, including all ETF Action materials, are provided on an "as is," "where is" basis, and ETF Action and its licensors disclaim all representations or warranties, express or implied as to the services. ETF Action and its licensors specifically disclaim all implied warranties of merchantability, fitness for a particular purpose, title and non-infringement, and all warranties arising from course of dealing, usage or trade practice. Without limiting the foregoing, ETF Action and its licensors make no warranty of any kind that the services or ETF Action materials, or any products or results of the use thereof, will meet customer's or any other person's requirements, operate without interruption, achieve any intended result, be compatible or work with any software, system or other services, or be secure, accurate, complete, timely, free of harmful code or error free. All third-party materials are provided "as is" and any representation or warranty of or concerning any third-party materials is strictly between customer and the third-party owner or distributor of the third-party materials.

#### Additional Disclaimers

The services are not intended and should not be construed as financial or investment advice, a recommendation or promotion. Neither ETF Action nor its licensors shall be responsible for investment decisions, damages, or other losses resulting from use of the services. Past performance does not guarantee future performance. Neither ETF Action nor its licensors shall be considered an "expert" under the securities act of 1933. Neither ETF Action nor its licensors warrant that the services comply with the requirements of the NASD or any similar organization or with the securities laws of any jurisdiction. Any information contained in in the services should not be acted upon without obtaining specific legal, tax, and investment advice from a licensed professional.

Distribution prohibited without prior permission. Full terms of service, including terms of use, copyrights, and disclaimers are available at https://www.etfaction.com/terms.

© Copyright ETF Action, Inc. All Rights Reserved.

#### Data Reliability and Definitions

ETF Action, LLC believes the information herein to be accurate (at time of publication) and was obtained from reliable sources, but makes no guarantees with respect to its accuracy. Calculations of fundamental data are based on weighted averages of reported results and consensus estimates of current ETF constituents. Valuation data (price/earnings, price/sales, price/cash flow, price/book value) are calculated using per share data divided by current NAV of corresponding ETF. Performance, risk and technical data (moving averages, relative performance, RSI) calculated for specified periods using ETF market price which may differ from net asset value (NAV).

ETF Action Sector Beta Composites represent ETFs that meet stringent criteria surrounding index methodology, liquidity, assets under management, and management fee.

Source Data & ETF Issuer Information FactSet Research Systems



ETF Action is an independent technology and research firm focused on helping advisors build better portfolios, create engaging experiences with their clients, and navigate the vast ETF landscape.

Contact us at:

team@etfaction.com www.etfaction.com

